# FLUIDWELL Accurate Liquid Management

# FLOW RATE INDICATOR / TOTALIZER

# DISPLAYS FLOW RATE AND TOTAL SIMULTANEOUSLY



#### **Features**

- Displays instantaneous flow rate, total and accumulated total.
- Large 17mm (0.67") digit selection for flow rate or total.
- Selectable on-screen engineering units.
- Ability to process all types of flowmeter signals.
- Auto backup of settings and running totals.
- Operational temperature -40°C up to +80°C (-40°F up to 176°F).
- Very compact design for panel mount, wall mount or field mount applications.
- Rugged aluminum field mount enclosure IP67/NEMA4X.
- Intrinsically Safe ATEX, IECEx, FM and CSA approval for gas and dust applications.
- Explosion/flame proof 🐼 II 2 GD EEx d IIB T5.
- Easy configuration with clear alphanumerical display.
- LED backlight option.
- Loop or battery powered, 8 24V AC/DC or 115 - 230V AC power supply.
- Sensor supply 3.2 / 8.2 / 12 / 24V DC.

# Signal input

#### Flow

- Reed-switch.
- NAMUR.
- NPN/PNP pulse.
- Sine wave (coil).
- Active pulse signals.
- (0)4 20mA.
- 0 10V DC.

# **Applications**

 Flow measurement where a local flow rate indication and totalizer function is required without re-transmission functionality.
 Alternative basic models F010 and F011 or more advanced F013 - F014 - F016 - F110 and higher.

#### **General information**

#### Introduction

The F012 is a local indicator to display the actual flow rate, total and accumulated total. The total can be reset to zero by pressing the CLEAR button twice. The eleven digit accumulated total however can not be reset to zero. A wide selection of options further enhances the capabilities of this model, including Intrinsic Safety for hazardous area applications.

#### **Display**

The display has large 17mm (0.67") and 8mm (0.31") digits which can be set to show flow rate and / or totals. On-screen engineering units are easily configured from a comprehensive selection. The accumulated total can register up to 11 digits and is backed-up in EEPROM memory every minute, just as the running total. As the F012 has been designed for field mounted applications, a smart display update function has been incorporated. Related to the lower temperatures, the update frequency of the LCD is tuned automatically to achieve a readable display even at -40°C / -40°F.

#### Backlight

For those applications where readability during day and night is an issue, a bi-color backlight is available. The background color can be set to green or amber and the intensity can be adjusted from the keyboard. The display is a transflective type, which means that a high contrast reading is guaranteed in full sunlight as well as during the night. This backlight option is also available Intrinsically Safe.

#### Configuration

All configuration settings are accessed via a simple operator menu which can be pass-code protected. Each setting is clearly indicated with an alphanumerical description, which avoids confusing abbreviations and baffling codes. Once familiar with one F-series product, you will be able to program all models in the series without a manual. All settings are safely stored in EEPROM memory in the event of sudden power failure.

#### Signal input

The F012 accepts most pulse and analog input signals for volumetric flow or mass flow measurement. The input signal type can be selected by the user in the configuration menu without having to adjust any sensitive mechanical dip-switches, jumpers or trimmers. The analog input version is even available as 4 - 20mA input loop powered display.

#### **Power supply**

Several power supply options are available to power the F012 and sensor. Most popular is our battery powered version with a long life lithium battery which will last up to five years. For analog sensors, a 4 - 20mA loop powered version is available as well. A real sensor supply is offered with the 24V AC/DC or 115 - 230V AC power supply option.

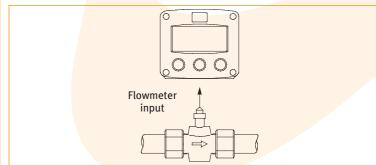
#### Hazardous area

For hazardous area applications, this model has been ATEX, IECEx, FM and CSA certified Intrinsically Safe for gas and dust applications, with an allowed operational temperature of -40°C to +70°C (-40°F to +158°F). A flame proof enclosure with ATEX certification offers the rating ©II 2 GD EEx d IIB T5.

#### **Enclosures**

Various types of enclosures can be selected, all ATEX, IECEx, FM and CSA approved. As standard the F012 is supplied in an GRP panel mount enclosure, which can be converted to an IP67 / NEMA 4X GRP field mount enclosure by the addition of a back case. Most popular is our aluminum field mount enclosure with IP67 / NEMA 4X rating. Both European or U.S. cable gland entry threads are available.

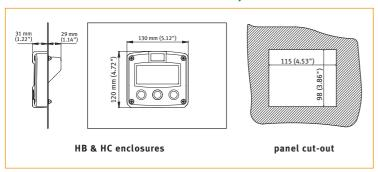
# Overview application Fo12



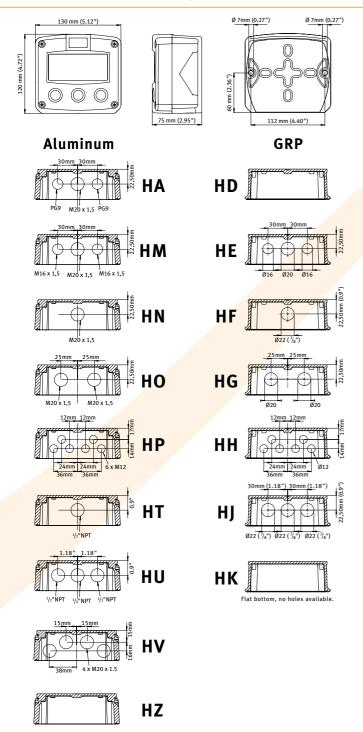


## **Dimensions enclosures**

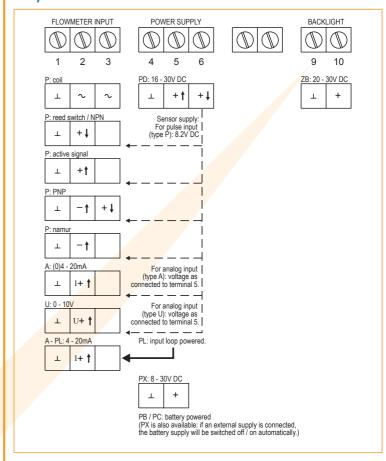
Aluminum & GRP panel mount enclosure



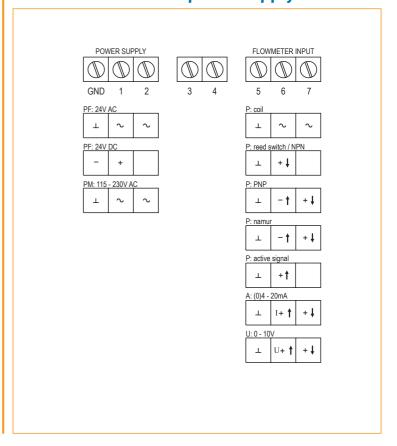
#### Aluminum & GRP field / wall mount enclosures



# Terminal connections power supply PB/PC - PD - PL - PX



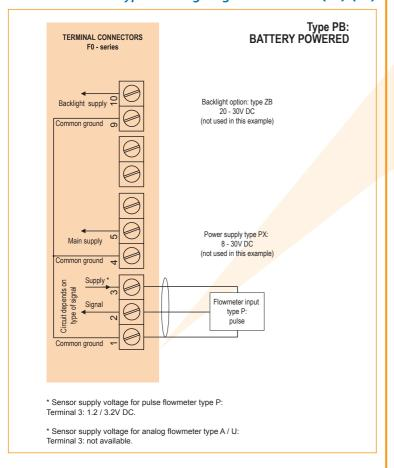
# **Terminal connections power supply PF - PM**



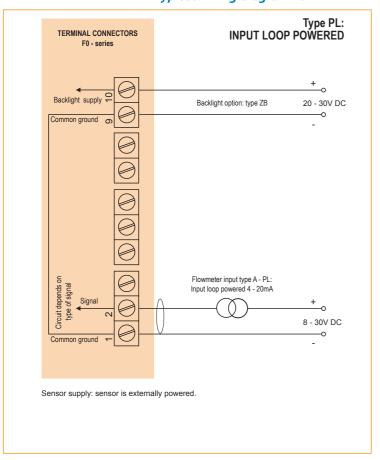


F012 3

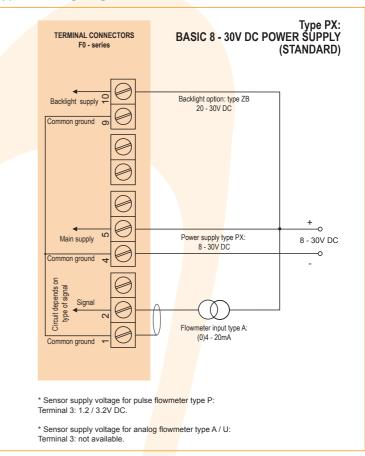
#### Typical wiring diagram Fo12-P-PB-(PX)-(ZB)



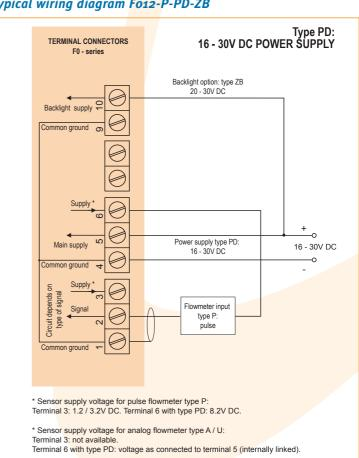
#### Typical wiring diagram Fo12-A-PL-ZB



#### Typical wiring diagram Fo12-A-PX-ZB



### Typical wiring diagram Fo12-P-PD-ZB

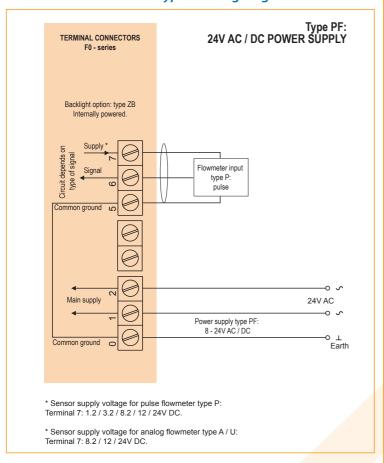




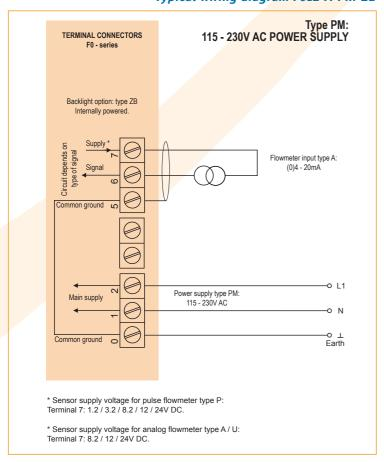
F012

4

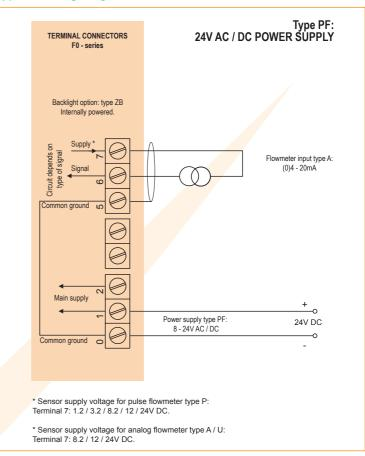
#### Typical wiring diagram Fo12-P-PF-ZB



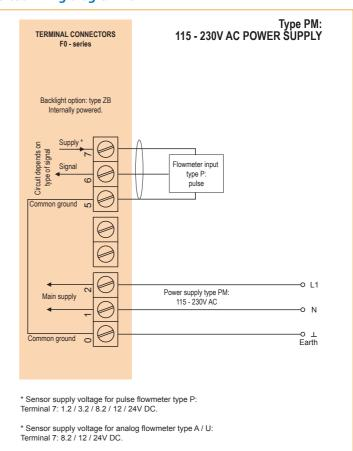
#### Typical wiring diagram Fo12-A-PM-ZB



#### Typical wiring diagram Fo12-A-PF-ZB



#### Typical wiring diagram Fo12-P-PM-ZB





F012 5

# Hazardous area applications

The F012-XI has been certified according ATEX and IECEx by KEMA and according CSA c-us and FM for use in Intrinsically Safe applications with an ambient temperature of -40°C to +70°C (-40°F to +158°F).

 The ATEX markings for gas and dust applications are:

Ex II 1 G Ex ia IIC T4
II 1 D Ex iaD 20 IP 65/67 T 100 ¡C.

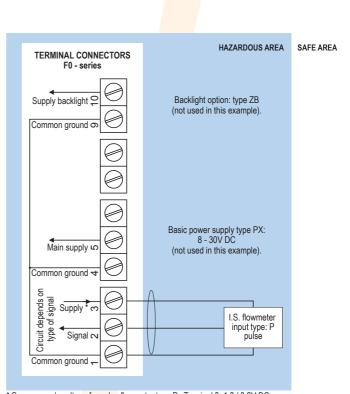
- The IECEx markings for gas and dust applications are: Ga Ex ia IIC T4 and Ex iaD 20 IP 65/67 T100 ¡C.
- The CSA c-us markings are: Class I/II/III, Division 1, Groups A, B, C, D, E, F, G, Temperature class T4 and Class I, Zone 0, AEx ia IIC T4.
- The FM markings are: Class I/II/III,
   Division 1, Groups A, B, C, D, E, F, G,
   Temperature class T4 and Class I, Zone 0,
   AEx ia IIC T4.

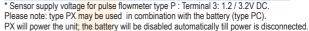
It is allowed to connect up to three I.S. power supplies to power the unit, sensor and backlight. Consult the certificate for the maximum input and output values of the circuits. The F012-PD-XI offers a 8.2V DC sensor supply to power e.g. a Namur sensor or the input voltage to power an analog sensor. An ATEX approved flame proof enclosure with rating II 2 GD EEx d IIB T5 is available as well. Please contact your supplier for further details.

Certificate of conformity KEMA 05ATEX1168 X
• IECEX KEM 08.0006X • CSA.08.2059461 X



Configuration example IIA - IIB and IIC Fo12-P-PC-(PX)-XI-(ZB) - Battery powered unit



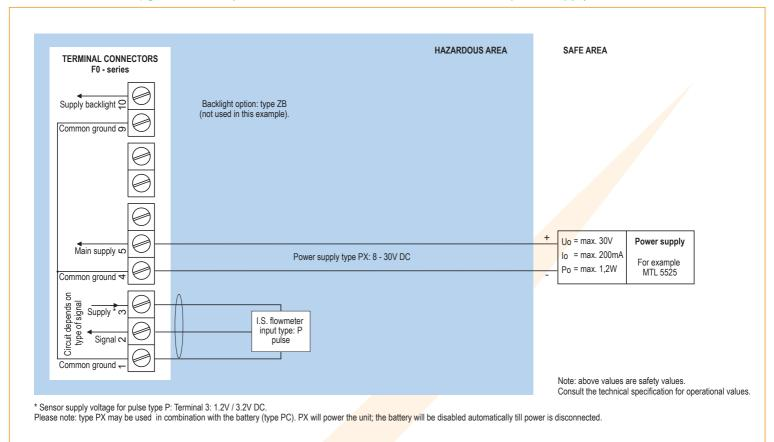




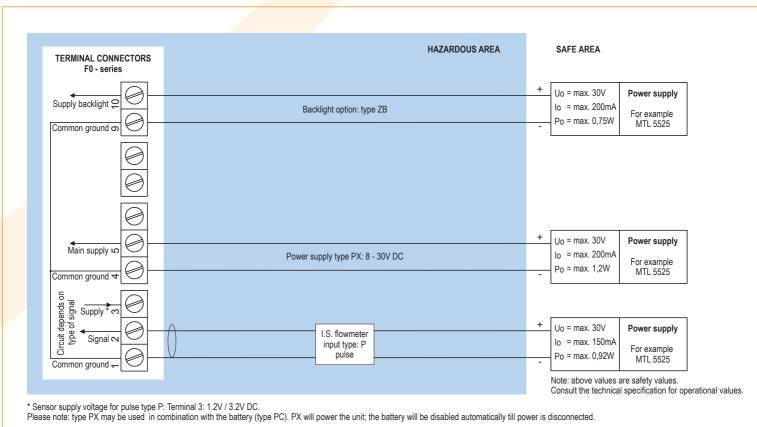
F012

6

#### Configuration example IIA - IIB and IIC - Fo12-P-PX-XI-(ZB) - Basic power supply 8 - 30V DC



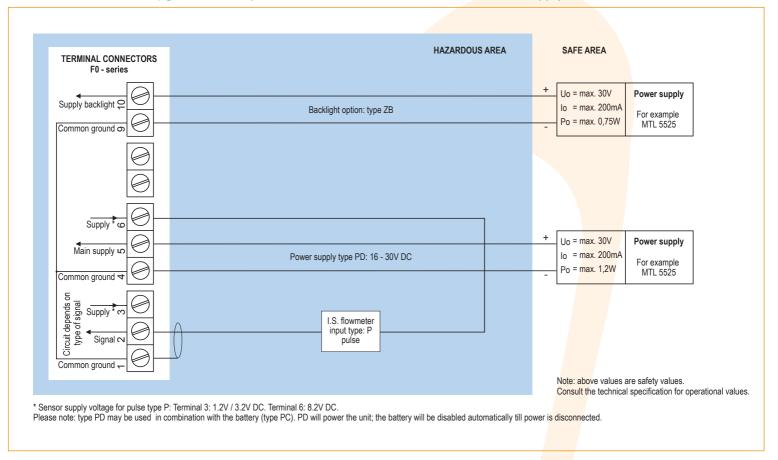
#### Configuration example IIA - IIB and IIC - Fo12-P-PX-XI-ZB - Basic power supply 8 - 30V DC



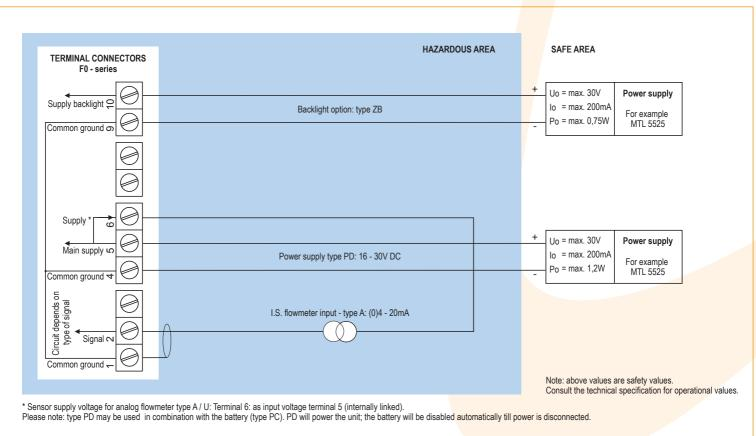
F012 7



#### Configuration example IIA - IIB and IIC - Fo12-P-PD-XI-ZB - Power supply 16 - 30V DC



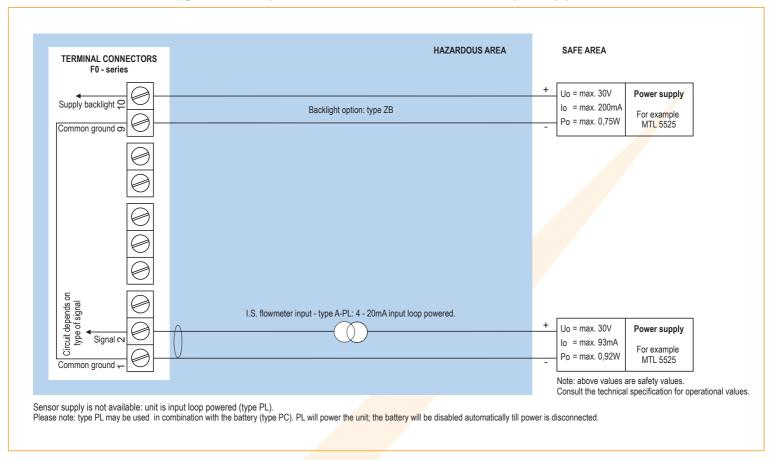
#### Configuration example IIA - IIB and IIC - Fo12-A-PD-XI-ZB - Power supply 16 - 30V DC



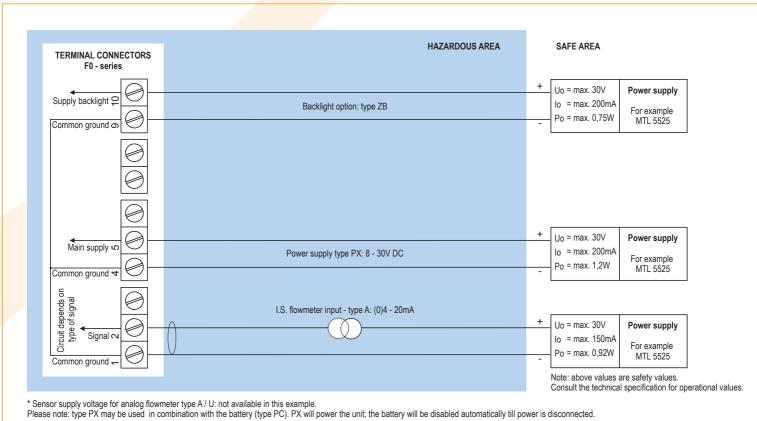
8



#### Configuration example IIA - IIB and IIC - Fo12-A-PL-XI-ZB - Input loop powered



#### Configuration example IIA - IIB and IIC - Fo12-A-PX-XI-ZB - Basic power supply 8 - 30V DC





# **Technical specification**

**General** 

Display	
Туре	High intensity reflective numeric and
	alphanumeric LCD, UV-resistant.
Dimensions	90 x 40mm (3.5" x 1.6").
Digits	Seven 17mm (0.67") and eleven 8mm (0.31") digits.
	Various symbols and measuring units.
Refresh rate	User definable: 8 times/sec 1 time/30 secs - off.
Option ZB	Transflective LCD with bi-color LED-backlight;
	green / amber. Intensitiy and color selected trough
	the keyboard. Good readings in full sunlight and
	darkness. Also available Intrinsically Safe.
	·

#### Operating temperature

-40°C to +80°C (-40°F to +176°F). Standard unit Intrinsically Safe -40°C to +70°C (-40°F to +158°F).

Power require	ments
Type PB	Long life Lithium battery - life-time depends upon
	settings and configuration - up to 5 years.
Type PC	Intrinsically Safe long life lithium battery - life-time
	depends upon settings and configuration - up to 5
	years.
Type PD	16 - 30V DC. Power consumption max. 1 Watt.
Type PF	24V AC / DC ± 10%. Power consumption max. 15 Watt.
Type PL	Input loop powered from sensor signal 4 - 20mA
	(type A).
Type PM	115 - 230V AC ± 10%. Power consumption max. 15 Watt.
Type PX	8 - 30V DC. Power consumption max. 0.3 Watt.
Type ZB	20 - 30V DC. Power consumption max. 1 Watt.
	With type PF / PM: internally powered.
Note PB/PF/PM	Not available Intrinsically Safe.
Note PF/PM	The total consumption of the sensor and backlight
	type ZB may not exceed 400mA @ 24V DC.
Note	For Intrinsically Safe applications, consult the safety
	values in the certificate.

#### Sensor excitation

Selisor excita	
Type PB/PC/PX	3.2V DC for pulse signals and 1.2V DC for coil
	pick-up.
Note	This is not a real sensor supply. Only suitable for
	sensors with a very low power consumption like coils
	(sine wave) and reed-switches.
Type PD	for pulse signals: 1.2 / 3.2 / 8.2V DC - max.
	5mA@8.2V DC. For analog signals, the sensor supply
	voltage is according to the power supply voltage
	connected.
Type PF / PM	With pulse input: 1.2 / 3.2 / 8.2 / 12 / 24V DC -
	max. 400mA @ 24V DC.
	With analog input: 8.2 / 12 / 24V DC -
	max. 400mA @ 24V DC.

#### **Terminal connections**

Removable plug-in terminal strip. Type Wire max. 1.5mm² and 2.5mm².

#### Data protection

Туре	EEPROM backup of all settings. Backup of running
	totals every minute. Data retention at least 10 years.
Pass-code	Configuration settings can be pass-code protected.

#### Casing

General	
Window	Polycarbonate window.
Sealing	Silicone.
Control keys	Three industrial micro-switch keys. UV-resistant
	silicone keypad.

Aluminum wal	l / field mount enclosures
General	Die-cast aluminum wall/field mount enclosure IP67 /
	NEMA 4X with 2-component UV-resistant coating.
Dimensions	130 x 120 x 75mm (5.12" x 4.72" x 2.95") - W x H x D.
Weight	1100 gr.
Type HA	Cable entry: 2 x PG9 and 1 x M20.
Type HM	Cable entry: 2 x M16 and 1 x M20.
Type HN	Cable entry: 1 x M20.
Type HO	Cable entry: 2 x M20.
Type HP	Cable entry: 6 x M12.
Type HT	Cable entry: 1 x 1/2" NPT.
Type HU	Cable entry: 3 x 1/2" NPT.
Type HV	Cable entry: 4 x M20.
Type HZ	Cable entry: no holes.

GRP wall / f	ield mount enclosures
General	GRP wall/field mount enclosure IP67 / NEMA 4X,
	UV-resistant and flame retardant.
Dimensions	130 x 120 x 75mm (5.12" x 4.72" x 2.95") - W x H x D.
Weight	600 gr.
Type HD	Cable entry: no holes.
Type HE	Cable entry: 2 x Ø 16mm and 1 x Ø 20mm.
Type HF	Cable entry: 1 x Ø 22mm ( $\frac{7}{8}$ ").
Type HG	Cable entry: 2 x Ø 20mm.
Type HH	Cable entry: 6 x Ø 12mm.
Type HJ	Cable entry: 3 x $\emptyset$ 22mm ( $^{7}/_{8}$ ").
Type HK	Flat bottom, cable entry: no holes.

Panel mount enclosures		
Dimensions	130 x 120 x 60mm (5.12" x 4.72" x 2.36") - W x H x D.	
Panel cut-out	115 x 98mm (4.53" x 3.86") L x H.	
Type HB	Die-cast aluminum panel mount enclosure IP65 /	
	NEMA 4X.	
Weight	600 gr.	
Type HC	GRP panel mount enclosure IP65 / NEMA 4X,	
	UV-resistant and flame retardant.	
Weight	450 gr.	

ABS wall /	field mount enclosures
General	Silicone free ABS wall/field mount enclosure IP65
	with EPDM and PE sealings. UV-resisitant polyester
	keypad (old HD enclosure).
Dimensions	130 x 114 x 71mm (5.1" x 4.5" x 2.8") - W x H x D.
Weight	450 gr.
Type HS	Cable entry: no holes.

#### Hazardous area

#### Intrinsically Safe

**ATEX** certification **IECE**x

certification

FM certification

II 1 G Ex ia IIC T4.

(Ex) II 1 D Ex iaD 20 IP 65 / 67 T 100 °C.

certification CSA c-us

Ga Ex ia IIC T4. Ex iaD 20 IP 65 / 67 T 100 °C.



Intrinsically Safe for Class I/II/III, Div. 1, Groups A, B, C, D, E, F, G, Temp. class T4

US and Class I, Zone o, AEx ia IIC T4. Intrinsically Safe for Class I/II/III, Div. 1, Groups A, B, C, D, E, F, G, Temp. class T4 and Class I, Zone o, AEx ia IIC T4.





-40°C to +70°C (-40°F to +158°F).



**Explosion proof** 

ATEX certification 🕼 II 2 GD EEx d IIB T5.

Type XF Dimensions of enclosure: 300 x 250 x 200mm

(11.8" x 9.9" x 7.9") L x H x D.

Weight Appr. 15kg.

Environment

Electromagnetic Compliant ref: EN 61326 (1997), EN 61010-1 (1993).

compatibility

## Signal input

	Signal input
Flowmeter sen	sor
Type P	Coil / sine wave (minimum 20mVpp or 80mVpp -
	sensitivity selectable), NPN/PNP, open collector, reedswitch, Namur, active pulse signals 8 - 12 and 24V DC.
Frequency	Minimum oHz - maximum 7kHz for total and flow rate.
	Maximum frequency depends on signal type and
	internal low-pass filter. E.g. reed switch with
	low-pass filter: max. frequency 120Hz.
K-Factor	0.000010 - 9,999,999 with variable decimal position.
Low-pass filter	Available for all pulse signals.
Option ZF	coil sensitivity 10mVpp.
Option ZG	coil sensitivity 5mVpp.
Type A	(o)4 - 20mA. Analog input signal can be scaled to any desired range within o - 20mA.
Type U	o - 10V DC. Analog input signal can be scaled to any desired range within o - 10V DC.
Accuracy	Resolution: 16 bit. Error < 0.01mA / ± 0.05% FS.
	Low level cut-off programmable.
Span	0.001 / 999,999 with variable decimal position.
Update time	Four times per second.
Voltage drop	Type A: max. 2V DC @ 20mA.
Voltage drop	Type A - PL (loop powered): max. 2.6V DC @ 20mA.
Load impedance	Type U: 3kΩ.
Relationship	Linear and square root calculation.
Note	For signal type A and U: external power to sensor is
	required; e.g. type PD.

#### **Operational**

#### **Operator functions**

Displayed • Flow rate and / or total.

functions • Total and accumulated total.

• Total can be reset to zero by pressing the CLEAR-key twice.

Total

Digits 7 digits.

Units L, m³, GAL, USGAL, kg, lb, bbl, no unit.

Decimals 0 - 1 - 2 or 3.

Note Total can be reset to zero.

#### Accumulated total

Digits 11 digits.

Units / decimals According to selection for total.

Note Can not be reset to zero.

Flow rate

Digits 7 digits.

Units mL, L, m<sup>3</sup>, Gallons, kg, Ton, lb, bl, cf, RND, ft<sup>3</sup>, scf,

Nm<sup>3</sup>, Nl, igal - no units.

Decimals 0 - 1 - 2 or 3.

Time units /sec - /min - /hr - /day.

#### Accessories

Mounting acc	cessories
ACF02	Stainless steel wall mounting kit.
ACFo5	Stainless steel pipe mounting kit (worm gear clamps
	not included).
ACFo6	Two stainless steel worm gear clamps Ø 44 - 56mm.
ACF07	Two stainless steel worm gear clamps Ø 58 - 75mm.
ACFo8	Two stainless steel worm gear clamps Ø 77 - 95mm.
ACF09	Two stainless steel worm gear clamps Ø 106 - 138mm.
ACF10	Customized Grevopal tagplates for ACF02 and ACF05,
	including stainless steel screws.
	Dimension: 95mm x 12.5mm (3.75" x 0.50").

Cable gland	accessories
ACF20	For HA enclosure, includes O-rings.
ACF25	For HE enclosure, includes locknuts and O-rings.
ACF26	For HF enclosure, includes locknuts and O-rings.
ACF27	For HG enclosure, includes locknuts and O-rings.
ACF28	For HH enclosure, includes locknuts and O-rings.
ACF29	For HJ enclosure, includes locknuts and O-rings.
ACF32	For HM enclosure, includes O-rings.
ACF33	For HN enclosure, includes O-rings.
ACF34	For HO enclosure, includes O-rings.
ACF35	For HP enclosure, includes O-rings.
ACF39	For HT enclosure, includes O-rings.
ACF40	For HU enclosure, includes O-rings.

Blind plug	accessories
ACF50	For HA enclosure, includes O-rings.
ACF55	For HE enclosure, includes locknuts and O-rings.
ACF56	For HF enclosure, includes locknuts and O-rings.
ACF57	For HG enclosure, includes locknuts and O-rings.
ACF <sub>5</sub> 8	For HH enclosure, includes locknuts and O-rings.
ACF59	For HJ enclosure, includes locknuts and O-rings.
ACF62	For HM enclosure, includes O-rings.
ACF63	For HN enclosure, includes O-rings.
ACF64	For HO enclosure, includes O-rings.
ACF65	For HP enclosure, includes O-rings.
ACF69	For HT enclosure, includes O-rings.
ACF70	For HU enclosure, includes O-rings.

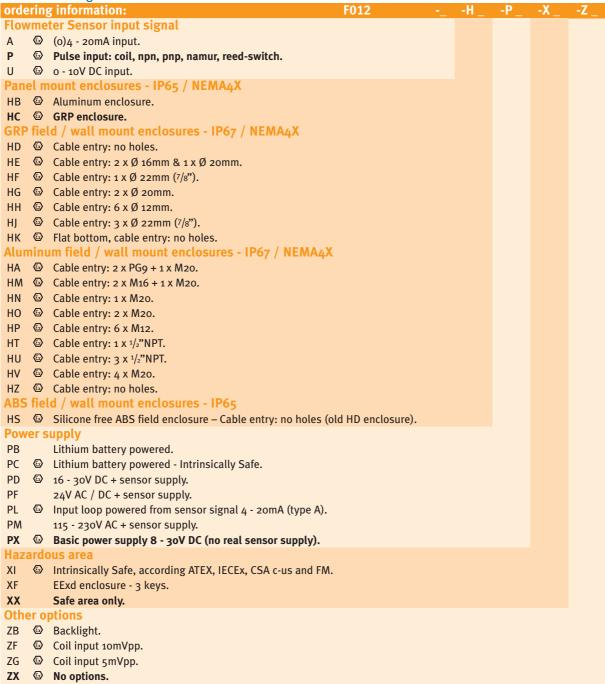
## Display example - 90 x 40mm (3.5" x 1.6")





# **Ordering information**

Standard configuration: Fo12-P-HC-PX-XX-ZX.



The bold marked text contains the standard configuration.

Available Intrinsically Safe.

















